mvp table top docking station



TABLE TOP FLEXIBILITY

The Modero® ViewPoint Table Top Docking Station (MVP-TDS) combines the handheld convenience of the Modero ViewPoint (MVPs) Touch Panels with the easily adjustable AMX-exclusive SmoothTilt[™] mechanism. The docking station supports both the 7.5" and 8.4" Modero ViewPoint models (MVP-7500 and MVP- 8400). With the option to take wireless handheld control or rest the panel on the docking station, the end user experiences additional flexibility and simplicity.

SMOOTH TRANSITION

Featuring the AMX-exclusive SmoothTilt[™] mechanism, the end user can adjust the panel's display to the desired viewing anglewith one hand.

SMART SECURITY

Simply press the security release pushbutton at the bottom of the docking station and the MVP is released from the electromagnet for handheld operation.

POWER SOURCE

When the MVP is placed onto the Table Top Docking Station, the panel's batteries automatically recharge while allowing continuous control of the surrounding integrated technology.



mvp table top docking station

MVP-TDS (FG5965-10)

DIMENSIONS (HWD)

- Fully raised: 7.49" x 7.00" x 9.83" (19.02 cm x 17.78 cm x 25.00 cm)
- Fully lowered height: 4.27" (10.80 cm)

POWER

- \bullet MVP-TDS (MVP stand-alone no batteries charging and MVP with 2 inserted batteries): 3.3 A @ 12 VDC
- MVP-TDS (stand-alone with no batteries): 0.1 A @ 12 VDC
- MVP-TDS (with 2 batteries charging): 2.1 A @ 12 VDC
- MVP-TDS (with 2 batteries charging an attached MVP panel's two internal batteries): 3.3 A @ 12 VDC

WEIGHT

- MVP-TDS (stand-alone) 3.38 lbs (1.53 kg)
- MVP-TDS with 2 batteries: 4.57 lbs (2.07 kg)

CHARGING FEATURES

- 2-Bays: Sequential Charging
- Charge time for two depleted batteries 5 hours

FRONT PANEL COMPONENTS

- Electromagnet
- MVP Interface Connector Pins: This connection provides both communication and power between the MVP and the MVP-TDS.
- MVP Support Cradle: This cradle supports a resting MVP panel and allows a user to angle the MVP LCD.
- LEDs: Two (2) blue LED indicators:
- Left LED monitors the battery status within either the MVP-TDS or MVP
- Right LED monitors the communication between the MVP-TDS and MVP
 Security Release pushbutton: Located on the front of the unit, this pushbutton
- toggles an on-screen numeric security keypad if security is enabled.

REAR CONNECTORS

- Battery Compartment: House up to two (2) MVP-BP batteries.
- USB Connectors: Two (2) type A USB ports connect an external keyboard and mouse for use with the G4 Computer Control application.
- Power Connector: 6 mm barrel-style power jack
- connects to an optional PS4.4 power supply connector.

OPERATING/STORAGE ENVIRONMENTS

- Operating Temperature: 0° C (32° F) to 40° C (104° F)
- Operating Humidity: 20% 85% RH
- Storage Temperature: -20° C (-4° F) to 60° C (140° F)
- Storage Humidity: 5% 85% RH

INCLUDED ACCESSORIES

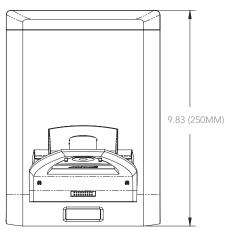
• Quick Start Guide

OPTIONAL ACCESSORIES

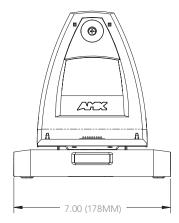
- MVP-7500 7.5" Modero ViewPoint Touch Panel (FG5965-01)
- MVP-8400 8.4" Modero ViewPoint Touch Panel (FG5965-02)
- MVP-BP Battery Pack (FG5965-20)
- PS4.4 Barrel Connector Power Supply (FG423-44)



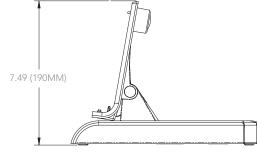
MVP-TDS (Rear Connection)



MVP-TDS (Top View)



MVP-TDS (Front View)



MVP-TDS (Right Side)



IT'S YOUR WORLD. TAKE CONTROL.

ARGENTINA • AUSTRALIA • BELGIUM • BRAZIL • CANADA • CHINA • ENGLAND • FRANCE • GERMANY • GREECE • HONG KONG • INDIA • INDONESIA • ITALY • JAPAN LEBANON • MALAYSIA • MEXICO • NETHERLANDS • NEW ZEALAND • PHILIPPINES • PORTUGAL • RUSSIA • SINGAPORE • SPAIN • SWITZERLAND • THAILAND • TURKEY • USA ATLANTA • BOSTON • CHICAGO • CLEVELAND • DALLAS • DENVER • INDIANAPOLIS • LOS ANGELES • MINNEAPOLIS • PHILADELPHIA • PHOENIX • PORTLAND • SPOKANE • TAMPA 3000 RESEARCH DRIVE, RICHARDSON, TX 75082 • 800.222.0193 • 469.624.8000 • +1.469.624.7100 • 469.624.7153 fax • www.amx.com